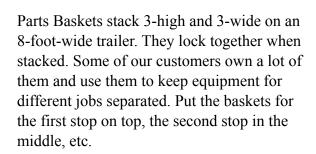


## Non-Stop Parts Basket/Man Basket Instructions

- 1. Be sure the forks pass through the fork pockets welded to the bottom of the parts basket/man basket. See photo 1.
- 2. Attach the basket to the forklift with the chain provided. This will keep the basket from sliding off the forks. Attach the workers' harnesses to the chain. See photo 2.
- 3. Install the guardrail posts and guardrails. You can use the guardrails provided, or use 2x4s approved for guardrails. See photo 1.



Non-Stop Scaffolding, Inc. 1314 Hoadley St. Shreveport, LA 71104 1-800-845-0845




Photo 1




Photo 2



Photo 3